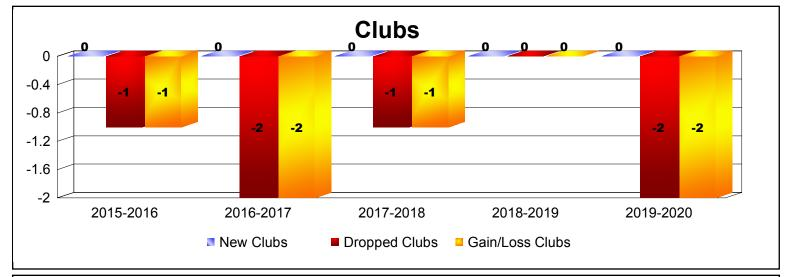
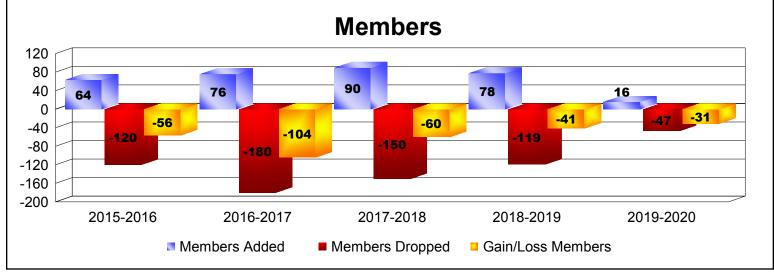
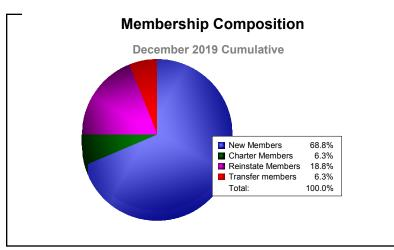
District 11 E2

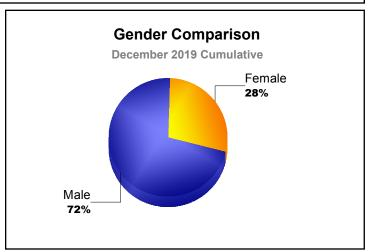
As of December 2019 Cumulative

Year	New Clubs	Dropped Clubs	Gain/ Loss Clubs	New Members	Charter Members	Reinstate Members	Transfer Members	Total Member Added	Total Members Dropped	Gain/ Loss Members
2015-2016	0	-1	-1	59	0	5	0	64	-120	-56
2016-2017	0	-2	-2	66	0	3	7	76	-180	-104
2017-2018	0	-1	-1	83	0	4	3	90	-150	-60
2018-2019	0	0	0	69	1	2	6	78	-119	-41
2019-2020	0	-2	-2	11	1	3	1	16	-47	-31
Average	0	-1	-1	58	0	3	3	65	-123	-58









MBR0065 Page 1 of 1 1/6/2020 4:31:28AM